

PFB1500-800

1.5 Tonne Pedestrian Load Carrier

24 volt AC controller800mm wide platform4 Wheels

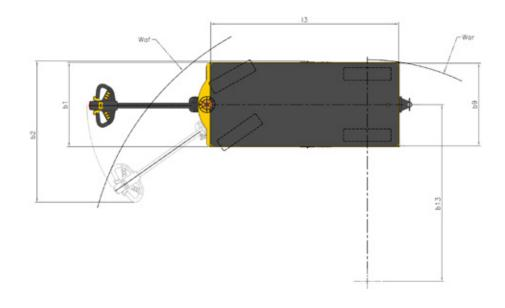


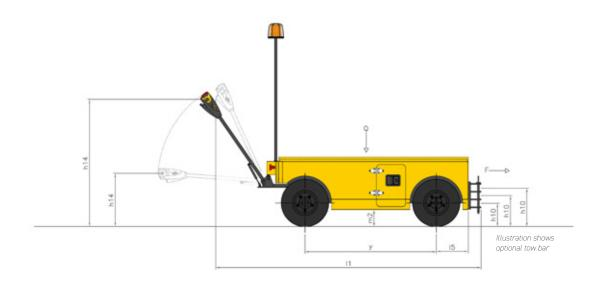
	MODEL	PFB1500-800
VEHICLE OVERVIEW	Configuration	4 wheel
	Power unit: 24 volt AC controller	•
	Payload capacity	1500kg
	Tow load capacity (requires optional tow hitch)	2000kg
	Welded steel chassis, painted	•
	Rear drive axle with limited slip differential	•
	Standard ambient operating temperatures -10 to +40	•
S	24v 240Ah lead acid (12 x 4PzS240)	0
SORIE	24v 320Ah lead acid (12 x 4PzS320)	0
BATTERIES & ACCESSORIES	24v 220Ah gel maintenance free (12 x 4PzV220) Not suitable for side access or lift out battery change	0
ES & A	Battery fill system (BFS) and low electrolyte level indicator (Blinky) (available 240Ah and 320Ah lead acid batteries only)	0
TTERI	Battery auto filler - option 1. Pressurised topping bottle with manual pump	0
BA	Battery auto filler - option 2. Mobile 12-volt hydrofill battery watering cart with charger	0
NS NS	Hydraulic drum brakes to rear wheels only	•
BRAKING SYSTEMS	Electronic regenerative braking under deceleration	•
S 9NI)	Dynamic speed sensing to prevent over-speeding in all driving conditions	•
BRAI	Automatically applied transmission parking brake	•
LIGHTING / ACCESSORIES	Lighting option includes Twin front side lights Twin tail and brake lights Indicators Hazard warning lights Reverse light	0
1/9N	Amber flashing beacon mounted on pole / body	•
-IGHTI	Blue spot warning light - rear only	0
_	Rear mounted 24 volt working light	0
	Robust ergonomically designed Curtis IP rated tiller head unit	•
NGS	Maximum speed can be pre-set to a maximum of 6.0 kph (Please specify speed setting at time of order)	•
CONTROLS / AUDIBLE WARNINGS	High / Low speed switch on tiller head (Please specify speed settings at time of order)	0
IBLE	Body protection switch fitted to tiller head	•
/ AUD	Emergency stop button	•
ROLS	Horn	•
CONT	Automatic audible warning in reverse	•
	Automatic white noise audible warning in forward	0
NTS	Battery discharge indicator	•
INSTRUMENTS	Hour meter	•
INST	Keypad in place of standard key switch	0
	5.00 x 8 (PPS) pneumatic profiled soft solid puncture proof	•
TYRES	5.00 x 8 Pneumatic	0
	5.00 x 8 (PPS) pneumatic profiled soft solid puncture proof non marking	0

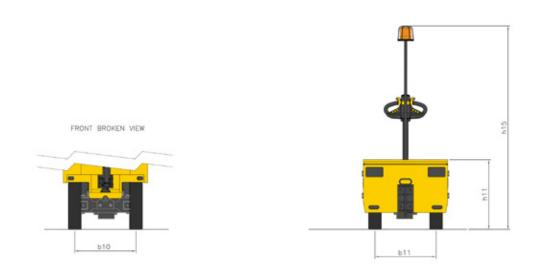
	MODEL	PFB1500-800
том нітсн	No tow hitch fitted	•
	20mm pin multi jaw tow hitch	0
	25mm pin multi jaw tow hitch	0
	40 mm pin front multi jaw tow hitch	0
T0	Combined 50mm ball and 25mm single jaw	0
	50mm ball adapter fits in any one of the three jaws on the standard tow hitch	0
	Tow hitch specific for site requirement	0
	Plywood deck board	•
	Payload capacity	1500kg
	Standard Dimensions (LxWxH mm) see option line below	1800 x 800 x 620
	Extended or reduced load bed options available	0
LOAD BED	Two lashing rings per side	0
LOAE	Pick-up - aluminium sides	0
	Cage body	0
	Pick-up - aluminium sides with PVC cover	0
	Box van	0
	Removable aluminium platform overlay	0
	1kg dry powder fire extinguisher	0
MISC	Category L registered for road. Must be ordered in conjunction with lighting upgrade. Category L classification allows for the use of only the vehicle on public highway and does not cover the used of any trailer or trialled load.	o
JUR	Chassis / panels: Safety Yellow BS356	•
COLOUR	Custom colour. Panels to customer's single colour specification. RAL number to be supplied at time of order	0



PFB1500-800-01 PEDESTRIAN LOAD CARRIER







VDI	2198	TECHNICAL FEATURES		PFB1500-800-01
×	1.1	Manufacturer (abbreviation)		BEV
MAF	1.2	Manufacturer's type designation		PFB1500-800-01
ING	1.3	Drive: electric (battery or mains), diesel, petrol, fuel gas		Battery
DISTINGUISHING MARK	1.4	Operator type: hand, pedestrian, standing, seated, order-picker		Pedestrian
	1.5	Rated capacity / Rated load	Q (t)	1.5
DIS	1.9	Wheelbase	y (mm)	1247
	3.1	Tyres: SE=Pneumatic Shape Solid,		SE
	3.2	Tyre size, front	ø x width (mm)	452 x 119
RES	3.3	Tyre size, rear	ø x width (mm)	452 x 119
WHEELS / TYRES	3.5	Wheels, number front / rear (x = driven wheels)		2 / 2X
ELS,	3.6	Tread / track, front	b 10 (mm)	580
NHE	3.7	Tread / track, rear	b 11 (mm)	580
	3.9	Wheels braked service brake, number		2 x Rear
	3.10	Wheels braked parking brake		2 x Rear
	4.2.1	Overall height	h 15 (mm)	1930
	4.9	Height drawbar in driving position min/max	h 14 (mm)	505 / 1200
	4.12	Coupling height (optional)	h 10 (mm)	220 / 294 / 364
	4.13	Loading height, unladen	h 11 (mm)	660
	4.16	Length of loading surface	l 3 (mm)	1784
S	4.17	Overhang	l 5 (mm)	305
DIMENSIONS	4.18	Width of loading surface	b 9 (mm)	784
MEN	4.19	Overall length	l 1 (mm)	2399
10	4.21	Overall width	b 1 / b 2 (mm)	800 / 1339
	4.32	Ground clearance, centre of wheelbase	m 2 (mm)	160
	4.34	Aisle width predetermined load dimensions	A st (mm)	4955
	4.35	Turning radius	W a F (mm)	2655
	4.35	Turning radius	W a R (mm)	2100
	4.36	Internal turning radius	b 13 (mm)	1675
ICE	5.1	Travel speed, laden / unladen	km/h	6
MAN	5.1.1	Travel speed, laden / unladen, backwards	km/h	6
PERFORMANCE	5.8	Max. gradeability, laden / unladen	%	10 / 20
PEF	5.10	Service brake		Hydraulic
	8.1	Type of drive unit		Solid axle with integral A/C motor and differential
DRIVE	8.10	Transfer of power		Helical Gears
DR	8.11	Service brake		Hydraulic
	8.12	Parking brake		Electric Magnetic Brake on Motor
MISC	10.7	Sound pressure level at the driver's seat	dB (A)	55

BATTERY SIZE & VEHICLE WEIGHTS				PFB1501-800-01 PEDESTRIAN LOAD CARRIER		
		Battery type		Lead	Lead	Gel MF
TERY	6.1	Drive motor S2 60 minute rating	(kW)	2.5	2.5	2.5
BATT	6.4	Battery voltage	(V/Ah)	24 / 240	24 / 320	24 / 220
	6.5	Battery weight	(kg)	235	252	188
WEIGHTS	2.1.1	Service weight excluding battery	(kg)	583	583	583
	2.1.0	Service weight including battery	(kg)	818	835	771
WE	2.3	Axle loading, unladen front / rear	(kg)	412 / 406	425 / 410	393 / 378

ALUMINIUM PICK-UP

- Aluminium dropdown sides and rear tailgate
- Resin coated anti-slip plywood deck
- Four side flush lashing points fitted to body

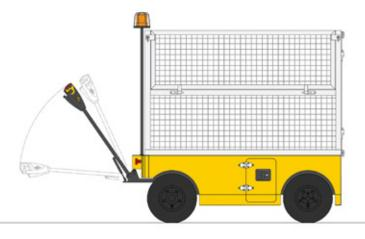
BODY CODE	-02	
	Length	1720mm
DIMENSIONS	Width	720mm
	Platform Height	660mm
MODEL CODE		PFB1500-800-02




CAGE BODY

- Steel 25mm mesh cage body
- Twin rear opening doors
- · Half drop down top section to both sides
- Resin coated anti-slip plywood deck
- Four side flush lashing points fitted to body

BODY CODE	-03	
	Length (Internal)	1700mm
DIMENCIONS	Width (Internal)	715mm
DIMENSIONS	Height	1095mm
	Platform Height	670mm
MODEL CODE		PFB1500-800-03





ALUMINIUM PICK-UP PVC COVER

- PVC cover to all four sides, roll up sides and rear panel
- Clear sections to front and rear panels to allow through vision
- Aluminium drop down sides and rear tailgate
- Resin coated anti-slip plywood deck
- Four side flush lashing points fitted to body

BODY CODE	-05	
	Length (Internal)	1720mm
DIMENCIONIC	Width (Internal)	720mm
DIMENSIONS	Height	1120mm
	Rear Loading Height	645mm
MODEL CODE		PFB1500-800-05





BOX VAN

- Aluminium frame, dry freight panels
- Automatic LED light inside box van
- · Lockable shutter door to nearside only
- Resin coated anti-slip plywood deck
- Four flush lashing points fitted to deck

BODY CODE	-06	
	Length (Internal)	1294mm
DIMENSIONS	Width (Internal)	1036mm
DIMENSIONS	Height	1150mm
	Platform Height	816mm
MODEL CODE		PFB1500-800-06







BRADSHAW ELECTRIC VEHICLES

New Lane

Stibbington

Peterborough

PE8 6LW

enquiries@bradshawev.com

www.bradshawEV.com

01780 782 621

All data and specifications are in accordance with information available at the time of publication and are subject to change without notice.

Some of the vehicles shown are may be fitted with optional equipment or accessories that are available at extra cost.

This brochure supersedes all previous publications. Issue: December 2020

