

FB2000

2 Tonne Load Carrier

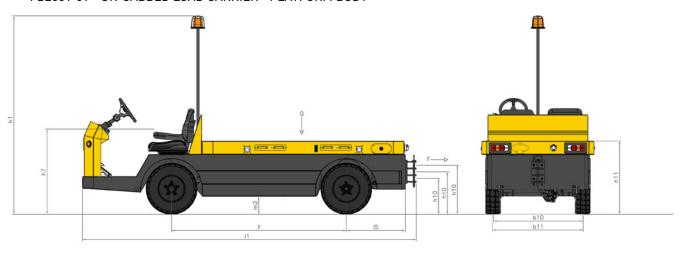
48 volt AC controller Cabbed & Un-cabbed 4 Wheels



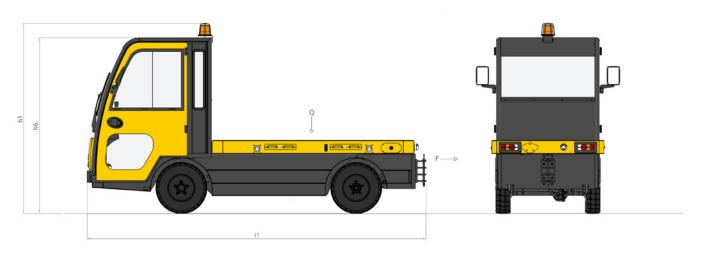
Contiguration 4 work AD controlline Power user: all your AD controlline Power user: all your AD controlline Power stacking		MODEL	FB2000
Payboard capacity 2000ing Tow load capacity 4000ing Power steering Supposed in the control of th		Configuration	4 wheel
Tow Load capacity Power success Power success Suspendion front and rear Welfeld sheet chaesis, painted Rear drive wate with limited stilp differential Standard another operating temperatures -10 to +60 48v 4804h lead and (Vx x675480) 9 48v 4204h get maintenance free (24 x 6P2420) 8 8attery auto filter - option 1. Pressurised topping bottle with manual pump Battery auto filter - option 1. Pressurised topping bottle with manual pump Eattery auto filter - option 1. Pressurised topping bottle with manual pump Eattery auto filter - option 1. Pressurised topping bottle with manual pump Eattery auto filter - option 1. Pressurised topping bottle with manual pump Eattery auto filter - option 1. Pressurised topping bottle with manual pump Eattery auto filter - option 1. Pressurised topping bottle with manual pump Eattery auto filter - option 1. Pressurised topping bottle with manual pump Eattery auto filter - option 1. Pressurised topping bottle with manual pump Eattery auto filter - option 1. Pressurised topping bottle with manual pump Eattery auto filter - option 1. Pressurised topping bottle with manual pump Eattery auto filter - option 1. Pressurised topping bottle with manual pump Eattery auto filter - option 1. Pressurised topping bottle with manual pump Eattery auto filter - option 1. Pressurised topping bottle with manual pump Eattery auto filter - option 1. Pressurised topping bottle with manual pump Eattery auto filter - option 1. Pressurised topping bottle with manual pump Eattery auto filter - option 1. Pressurised topping bottle with manual pump Eattery auto filter - option 1. Pressurised topping bottle with manual pump Eattery auto filter - option 1. Pressurised topping bottle with manual pump Eattery auto filter - option 1. Pressurised topping bottle with manual pump Eattery auto filter - option 1. Pressurised topping bottle with manual pump Eattery auto filter - option 1. Pressurised topping bottle with manual pump Eattery auto filter - option 1. Pressurised topping bottle w	VEHICLE OVERVIEW		•
Precured several possible particles Financiard ambient operating temperatures -10 to -40 404 4804 Need city of 245 APC 5480) ABU 4208h gel maintenance free (24 x 6PC 5480) ABU 4208h gel maintenance free (24 x 6PC 5480) ABU 4208h gel maintenance free (24 x 6PC 5480) ABU 4208h gel maintenance free (24 x 6PC 5480) ABU 4208h gel maintenance free (24 x 6PC 5480) ABU 4208h gel maintenance free (24 x 6PC 5480) ABU 4208h gel maintenance free (24 x 6PC 5480) ABU 4208h gel maintenance free (24 x 6PC 5480) ABU 4208h gel maintenance free (24 x 6PC 5480) ABU 4208h gel maintenance free (24 x 6PC 5480) ABU 4208h gel maintenance free (24 x 6PC 5480) ABU 4208h gel maintenance free (24 x 6PC 5480) ABU 4208h gel maintenance free (24 x 6PC 5480) ABU 4208h gel maintenance free (24 x 6PC 5480) ABU 4208h gel maintenance free (24 x 6PC 5480) ABU 4208h gel maintenance free (24 x 6PC 5480) ABU 4208h gel maintenance free (24 x 6PC 5480) ABU 4208h gel maintenance free (24 x 6PC 5480) ABU 4208h gel maintenance free (24 x 6PC 5480) Automatic hill hold. Controller brids vehicle on incline without driven pout Automatic hill hold. Controller brids vehicle on incline without driven input Automatic hill hold. Controller brids vehicle on incline without driven input Automatic hill hold. Controller brids vehicle on incline without driven input Automatic hill hold. Controller brids vehicle on incline without driven input Automatic hill hold. Controller brids vehicle on incline without driven input Automatic hill hold. Controller brids vehicle on incline without driven input Automatic hill hold. Controller brids vehicle on incline without driven input Automatic hill hold. Controller brids vehicle on incline without driven input Automatic hill hold. Controller brids vehicle on incline without driven input Automatic hill hold. Controller brids vehicle on incline without driven input Automatic hill hold. Controller brids vehicle on incline without driven input Automatic hill hold. Controller brids vehicle on incline wi		Payload capacity	2000kg
Read rive ade with limited slip differential Standard ambient operating temperatures -10 to +40 489 4804h lead acid (24 x 6F25480) 0 A89 4704b get maintenance free (24 x 6F2440) 80 A89 4704b get maintenance free (24 x 6F2440) 80 A89 4704b get maintenance free (24 x 6F2440) 80 Battery at th file - option 1. Pressurised topping bottle with manual pump 80 Battery auto filer - option 2. Mobile 12-with hydroful battery watering cart with charger Hydraulic clarum brakes to all winess Flectronic regenerative braking under deceleration Dynamic speed sensing to prevent over-speeding in all driving conditions Automatic hill hold. Controller holds vehicle on incline without driver input Lighting includes - Twin headlights - Twin headlights - Twin toll and brake lights -		Tow load capacity	4000kg
Read rive ade with limited slip differential Standard ambient operating temperatures -10 to +40 489 4804h lead acid (24 x 6F25480) 0 A89 4704b get maintenance free (24 x 6F2440) 80 A89 4704b get maintenance free (24 x 6F2440) 80 A89 4704b get maintenance free (24 x 6F2440) 80 Battery at th file - option 1. Pressurised topping bottle with manual pump 80 Battery auto filer - option 2. Mobile 12-with hydroful battery watering cart with charger Hydraulic clarum brakes to all winess Flectronic regenerative braking under deceleration Dynamic speed sensing to prevent over-speeding in all driving conditions Automatic hill hold. Controller holds vehicle on incline without driver input Lighting includes - Twin headlights - Twin headlights - Twin toll and brake lights -		Power steering	•
Read rive ade with limited slip differential Standard ambient operating temperatures -10 to +40 489 4804h lead acid (24 x 6F25480) 0 A89 4704b get maintenance free (24 x 6F2440) 80 A89 4704b get maintenance free (24 x 6F2440) 80 A89 4704b get maintenance free (24 x 6F2440) 80 Battery at th file - option 1. Pressurised topping bottle with manual pump 80 Battery auto filer - option 2. Mobile 12-with hydroful battery watering cart with charger Hydraulic clarum brakes to all winess Flectronic regenerative braking under deceleration Dynamic speed sensing to prevent over-speeding in all driving conditions Automatic hill hold. Controller holds vehicle on incline without driver input Lighting includes - Twin headlights - Twin headlights - Twin toll and brake lights -		Suspension front and rear	•
Standard ambient operating temperatures -10 to +40 489 480Ah lead acid (24 x 6Pz5480) 489 420Ah gel maintenance free (24 x 6Pz4420) 480 420Ah gel maintenance free (24 x 6Pz4420) 59 20 20 20 20 20 20 20 20 20 20 20 20 20		Welded steel chassis, painted	•
ABV 480Ah lead acid (24 x 6P25480) 489 x 470Ah gel maintenance free (24 x 6P2V470) 50 Battery fill system (BFS) and low electrolyte level indicator (Blinky) 50 Battery auto filler - option 1. Pressurised topping bottle with manual pump 50 Battery auto filler - option 1. Pressurised topping bottle with manual pump 50 Battery auto filler - option 1. Pressurised topping bottle with manual pump 51 Betteronic regenerative braking under deceleration 52 Electronic regenerative braking under deceleration 53 Buttery auto filler - option 1. Pressurised topping bottle with manual pump 54 Betteronic regenerative braking under deceleration 55 Pumpanic speed sensing to prevent over-speeding in all driving conditions 56 Automatic hill hold. Controller holds vehicle on incline without driver input 57 Pumpanic speed sensing to prevent over-speeding in all driving conditions 58 Automatically applied transmission parking brake 59 Hydraulic trailer braking system includes single quick release hydraulic coupling 59 Pumpanic speed sensing to prevent over-speeding in all driving conditions 50 Pumpanic speed sensing to prevent over-speeding in all driving conditions 50 Pumpanic speed sensing to prevent over-speeding in all driving conditions 50 Pumpanic speed sensing to prevent over-speeding in all driving conditions 50 Pumpanic speed sensing to prevent over-speeding in all driving conditions 50 Pumpanic speed sensing to prevent over-speeding speed sensing to pumpanic speed sensing speed sensing to pumpanic speed sensing speed sensing speed sensing at time of order) 50 Pumpanic speed sensing light - front only 50 Pumpanic speed sensing speed sensing speed speeding speed sensing at time of order) 50 Pumpanic speed sensing speed sensing speed		Rear drive axle with limited slip differential	•
### 420Abt pel maintenance free (2x x 6PzV42II) ### Battery fill system (BFS) and low electrolyte level indicator (Blinky) ### Battery auto filler - option 1. Pressurised topping bottle with manual pump ### Battery auto filler - option 1. Pressurised topping bottle with manual pump ### Battery auto filler - option 1. Pressurised topping bottle with manual pump ### Battery auto filler - option 1. Pressurised topping bottle with manual pump ### Battery auto filler - option 1. Pressurised topping bottle with manual pump ### Battery auto filler - option 1. Pressurised topping bottle with manual pump ### Battery auto filler - option 1. Pressurised topping bottle with manual pump ### Battery auto filler - option 1. Pressurised topping bottle with manual pump ### Battery auto filler - option 1. Pressurised topping bottle with manual pump ### Battery auto filler - option 1. Pressurised topping bottle with manual pump ### Battery auto filler - option 1. Pressurised topping bottle with manual pump ### Battery auto filler - option 1. Pressurised topping and there is a liver in the pump bottle with charger ### Battery auto filler - option 1. Pressurised topping and the pump bottle with manual pump ### Battery auto filler - option 1. Pressurised topping and the pump bottle with manual pump ### Battery auto filler - option 1. Pressurised topping and the pump bottle with manual pump ### Battery auto filler - option 1. Pressurised topping and the pump bottle with manual pump ### Battery auto filler - option 1. Pressurised topping and the pump bottle with manual pump ### Battery auto filler - option 1. Pressurised topping and the pump bottle with autorised		Standard ambient operating temperatures -10 to +40	•
### 420Abt pel maintenance free (2x x 6PzV42II) ### Battery fill system (BFS) and low electrolyte level indicator (Blinky) ### Battery auto filler - option 1. Pressurised topping bottle with manual pump ### Battery auto filler - option 1. Pressurised topping bottle with manual pump ### Battery auto filler - option 1. Pressurised topping bottle with manual pump ### Battery auto filler - option 1. Pressurised topping bottle with manual pump ### Battery auto filler - option 1. Pressurised topping bottle with manual pump ### Battery auto filler - option 1. Pressurised topping bottle with manual pump ### Battery auto filler - option 1. Pressurised topping bottle with manual pump ### Battery auto filler - option 1. Pressurised topping bottle with manual pump ### Battery auto filler - option 1. Pressurised topping bottle with manual pump ### Battery auto filler - option 1. Pressurised topping bottle with manual pump ### Battery auto filler - option 1. Pressurised topping bottle with manual pump ### Battery auto filler - option 1. Pressurised topping and there is a liver in the pump bottle with charger ### Battery auto filler - option 1. Pressurised topping and the pump bottle with manual pump ### Battery auto filler - option 1. Pressurised topping and the pump bottle with manual pump ### Battery auto filler - option 1. Pressurised topping and the pump bottle with manual pump ### Battery auto filler - option 1. Pressurised topping and the pump bottle with manual pump ### Battery auto filler - option 1. Pressurised topping and the pump bottle with manual pump ### Battery auto filler - option 1. Pressurised topping and the pump bottle with autorised		48v 480Ah lead acid (24 x 6PzS480)	0
Battery auto filter - option 2. Mobile 12-volt hydrofill battery watering cart with charger hydraulic drum brakes to all wheels Electronic regenerative braking under deceleration Dynamic speed sensing to prevent over-speeding in all driving conditions Automatic hill hold. Controller holds vehicle on incline without driver input Automatically applied transmission parking brake Hydraulic trailer braking system includes single quick release hydraulic coupling Dighting includes Twin headlights Twin side lights Twin rate and thrake lights Twin rate land thrake lights Twin rate and practically applied transmission parking brake Electronic regenerative braking under deceleration On Blue spot warning lights Amber flashing beacon mounted on pole or cab Electronic regenerative braking light - front at any capability of the spot warning light - front at any capability of the spot warning light - front at any capability of the spot warning light - front at any capability of the spot warning light - front at any capability of the spot warning light - front at any capability of the spot warning light - front at any capability of the spot warning light - front at any capability speed setting at time of order) Maximum speed can be pre-set between 8-20kph (Please specify speed setting at time of order) Maximum speed can be pre-set between 8-20kph (Please specify speed setting at time of order) Automatic white noise audible warning in forward Emergency stop button Automatic white noise audible warning in forward Battery discharge indicator Battery discharge indicator	ES ES		0
Battery auto filter - option 2. Mobile 12-volt hydrofill battery watering cart with charger hydraulic drum brakes to all wheels Electronic regenerative braking under deceleration Dynamic speed sensing to prevent over-speeding in all driving conditions Automatic hill hold. Controller holds vehicle on incline without driver input Automatically applied transmission parking brake Hydraulic trailer braking system includes single quick release hydraulic coupling Dighting includes Twin headlights Twin side lights Twin rate and thrake lights Twin rate land thrake lights Twin rate and practically applied transmission parking brake Electronic regenerative braking under deceleration On Blue spot warning lights Amber flashing beacon mounted on pole or cab Electronic regenerative braking light - front at any capability of the spot warning light - front at any capability of the spot warning light - front at any capability of the spot warning light - front at any capability of the spot warning light - front at any capability of the spot warning light - front at any capability of the spot warning light - front at any capability of the spot warning light - front at any capability speed setting at time of order) Maximum speed can be pre-set between 8-20kph (Please specify speed setting at time of order) Maximum speed can be pre-set between 8-20kph (Please specify speed setting at time of order) Automatic white noise audible warning in forward Emergency stop button Automatic white noise audible warning in forward Battery discharge indicator Battery discharge indicator	ERIES		
Battery auto filter - option 2. Mobile 12-volt hydrofill battery watering cart with charger hydraulic drum brakes to all wheels Electronic regenerative braking under deceleration Dynamic speed sensing to prevent over-speeding in all driving conditions Automatic hill hold. Controller holds vehicle on incline without driver input Automatically applied transmission parking brake Hydraulic trailer braking system includes single quick release hydraulic coupling Dighting includes Twin headlights Twin side lights Twin rate and thrake lights Twin rate land thrake lights Twin rate and practically applied transmission parking brake Electronic regenerative braking under deceleration On Blue spot warning lights Amber flashing beacon mounted on pole or cab Electronic regenerative braking light - front at any capability of the spot warning light - front at any capability of the spot warning light - front at any capability of the spot warning light - front at any capability of the spot warning light - front at any capability of the spot warning light - front at any capability of the spot warning light - front at any capability of the spot warning light - front at any capability speed setting at time of order) Maximum speed can be pre-set between 8-20kph (Please specify speed setting at time of order) Maximum speed can be pre-set between 8-20kph (Please specify speed setting at time of order) Automatic white noise audible warning in forward Emergency stop button Automatic white noise audible warning in forward Battery discharge indicator Battery discharge indicator	SATTE		
Hydraulic drum brakes to all wheels Electronic regenerative braking under deceleration Dynamic speed sensing to prevent over-speeding in all driving conditions Automatic hill hold. Controller holds vehicle on incline without driver input Automatically applied transmission parking brake Hydraulic trailer braking system includes single quick release hydraulic coupling Clighting includes Twin headlights Twin side lights Twin side lights Twin side lights Twin reverse light Tynin reverse T	ВА		
Electronic regenerative braking under deceleration Dynamic speed sensing to prevent over-speeding in all driving conditions Automatic hill hold. Controller holds vehicle on incline without driver input Automatically applied transmission parking brake Hydraulic trailer braking system includes single quick release hydraulic coupling Lighting includes Twin headlights Twin side lights Twin side lights Twin reverse light 7 pin trailer socket Cloadbed option includes high level rear lighting) Amber flashing beacon mounted on pole or cab Blue spot warning light - front only Blue spot warning light - front & rear Rear mounted 12 volt working light Maximum speed can be pre-set between 8-20kph (Please specify speed setting at time of order) High / Low speed switch on dashboard (Please specify speed settings at time of order) Automatic audible warning in reverse Automatic audible warning in reverse Automatic with enoise audible warning in forward Battery discharge indicator • Battery discharge indicator			_
Hydrautic trailer braking system includes single quick release hydrautic coupling Buyer and the addights and brake lights and brake light and brake lights and brake light and brake	4S		•
Hydraulic trailer braking system includes single quick release hydraulic coupling Buy Star Day Star D	STEN		•
Hydraulic trailer braking system includes single quick release hydraulic coupling Buy Star Day Star D	IG SY		•
Hydraulic trailer braking system includes single quick release hydraulic coupling Buy Star Day Star D	AKIN		•
Lighting includes Twin headlights Twin raide lights Twin tail and brake lights Indicators Hazard warning lights Twin railer socket Cabbed option includes high level rear lighting) Amber flashing beacon mounted on pole or cab Blue spot warning light - front only Blue spot warning light - front only Rear mounted 12 volt working light Rear mounted 12 volt working light Maximum speed can be pre-set between 8-20kph (Please specify speed setting at time of order) High / Low speed switch on dashboard (Please specify speed settings at time of order) Safety seat cut out, (OPS). Vehicle will not operate unless driver is seated Emergency stop button Horn Automatic audible warning in reverse Automatic white noise audible warning in forward Battery discharge indicator Lighting includes **Own headlights Twin headlights **Own headlights	BR		•
Twin side lights Twin stall and brake lights Indicators Hazard warning lights Twin reverse light Typin reverse light Third reverse light Thir levels light Third reverse light Third reverse light Third rever			O
Blue spot warning light - front only Blue spot warning light - front & rear Rear mounted 12 volt working light Maximum speed can be pre-set between 8-20kph (Please specify speed setting at time of order) High / Low speed switch on dashboard (Please specify speed settings at time of order) Safety seat cut out, (OPS). Vehicle will not operate unless driver is seated Emergency stop button Horn Automatic audible warning in reverse Automatic white noise audible warning in forward Battery discharge indicator • Battery discharge indicator	/ ACCESSORIES	 Twin headlights Twin side lights Twin tail and brake lights Indicators Hazard warning lights Twin reverse light 7 pin trailer socket 	•
Blue spot warning light - front & rear Rear mounted 12 volt working light Maximum speed can be pre-set between 8-20kph (Please specify speed setting at time of order) High / Low speed switch on dashboard (Please specify speed settings at time of order) Safety seat cut out, (OPS). Vehicle will not operate unless driver is seated Emergency stop button Horn Automatic audible warning in reverse Automatic white noise audible warning in forward Battery discharge indicator • Battery discharge indicator	ING		•
Blue spot warning light - front & rear Rear mounted 12 volt working light Maximum speed can be pre-set between 8-20kph (Please specify speed setting at time of order) High / Low speed switch on dashboard (Please specify speed settings at time of order) Safety seat cut out, (OPS). Vehicle will not operate unless driver is seated Emergency stop button Horn Automatic audible warning in reverse Automatic white noise audible warning in forward Battery discharge indicator • Battery discharge indicator	IGHT	Blue spot warning light - front only	0
Maximum speed can be pre-set between 8-20kph (Please specify speed setting at time of order) High / Low speed switch on dashboard (Please specify speed settings at time of order) Safety seat cut out, (OPS). Vehicle will not operate unless driver is seated Emergency stop button Horn Automatic audible warning in reverse Automatic white noise audible warning in forward Battery discharge indicator • Battery discharge indicator	_	Blue spot warning light - front & rear	0
High / Low speed switch on dashboard (Please specify speed settings at time of order) Safety seat cut out, (OPS). Vehicle will not operate unless driver is seated Emergency stop button Horn Automatic audible warning in reverse Automatic white noise audible warning in forward Battery discharge indicator		Rear mounted 12 volt working light	0
High / Low speed switch on dashboard (Please specify speed settings at time of order) Safety seat cut out, (OPS). Vehicle will not operate unless driver is seated Emergency stop button Horn Automatic audible warning in reverse Automatic white noise audible warning in forward Battery discharge indicator		Maximum speed can be pre-set between 8-20kph (Please specify speed setting at time of order)	•
Automatic white noise audible warning in forward Battery discharge indicator •	"		0
Automatic white noise audible warning in forward Battery discharge indicator •	UDIB		•
Automatic white noise audible warning in forward Battery discharge indicator •	CONTROLS / AU WARNINGS		•
Automatic white noise audible warning in forward Battery discharge indicator •		Horn	•
Automatic white noise audible warning in forward Battery discharge indicator •		Automatic audible warning in reverse	•
			0
	INSTRUMENTS		•
Digital speedometer •			•
Y House motors			•
Tour meter.		Hour meter	•
Keypad in place of standard key switch			0
Dash mounted 12 volt charging socket			0
6.50 x 10 (PPS) pneumatic profiled soft solid puncture proof		* *	•
6.50 x 10 Preumatic 6.50 x 10 Preumatic	TYRES		0
6.50 x 10 (PPS) pneumatic profiled soft solid puncture proof non marking			

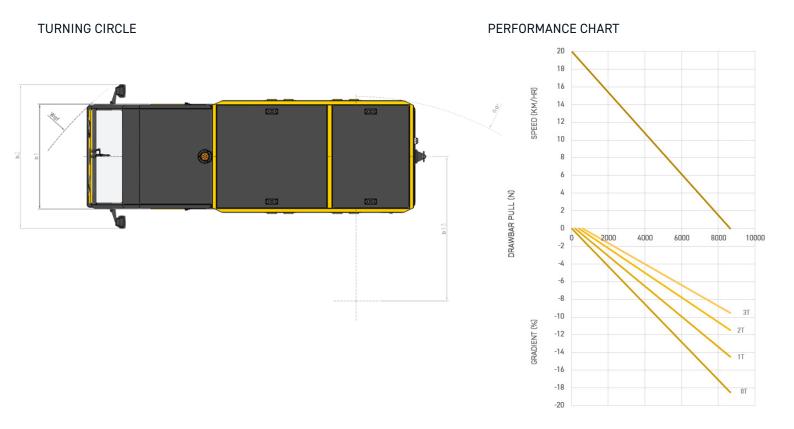
	MODEL	FB2000
	No tow hitch fitted	0
	20mm pin multi jaw tow hitch	•
	25mm pin multi jaw tow hitch	0
	40mm pin multi jaw tow hitch	0
	Combined 50mm ball and 25mm single jaw	0
五	Rockinger autolock which can be released by lever beside driver's seat	0
H	Rockinger hitch only	0
том нітсн	50mm ball tow hitch	0
-	50mm ball adapter fits in any one of the three jaws on the standard tow hitch	0
	Front two jaw 20mm pin tow hitch	0
	Front two jaw 40mm pin tow hitch	0
	Tow hitch specific for site requirement	0
	Inching buttons on rear near side of vehicle	0
	Left hand drive	•
	Un-cabbed	0
	Steel cab no doors	0
	Steel cab PVC roll up weather proof doors	0
	Steel cab lockable slam metal doors	0
B	Steel single seat half cab nearside lockable slam metal door	0
CAB	Right hand drive option	0
	Front wiper (cab option only)	•
	Rear wiper (cab option only)	0
	Screen wash system for front screen only (cab option only)	0
	Screen wash system for front and rear screen, must be ordered with rear wiper (cab option only)	0
	Electric heater with 3 directional nozzles and 3 speed blower (available on FB2004 only)	0
	Rear mounted camera with display screen	0
	Single semi-suspension driver's seat and fixed passenger seat	•
EATING	Upgraded to full suspension vinyl drivers seat with arm rests	0
SEAT	Upgraded to cloth drivers seat with arm rests	0
0,	Twin inertia lap seat belts	0
	Twin high visibility inertia lap seat belts (interlock fitted to drivers seat only)	0
	Interior mirrors (cab option only)	•
ORS	Exterior mirrors (cab option only)	•
MIRRORS	Exterior mirrors (un-cabbed only)	0
Σ	Large extendible exterior mirrors	0
	Interior fish eye mirror (cab option only)	0
	Non slip resin coated plywood	•
LOAD BED	Two lashing rings per side	•
	Extended or reduced load bed options available	0
	Pick-up - aluminium sides	0
	Cage body	0
	Pick-up - aluminium sides with PVC cover	0
	Box Van	0
	Removable aluminium platform overlay	0
	Overlay to extend base platform dimensions to 2450mm long x 1400mm wide	0
MISC	1kg dry powder fire extinguisher	0
	Category L registered for road. Allows the use of only the vehicle on public highway and does not cover the use of a trailer or trailed load	0
	Chassis: Black	•
COLOUR	Panels: Safety Yellow BS356	•
	Custom colour. Chassis black. Panels to customer's single colour specification. RAL number to be supplied at time of order	0
	Custom colour. Chassis black. Panels and cab doors to customer's single colour specification. (FB2004 only)	0

FB2001-01 - UN-CABBED LOAD CARRIER - PLATFORM BODY



FB2004-01 - CABBED LOAD CARRIER - PLATFORM BODY





TECHNICAL DATA

VDI 2	2198	TECHNICAL FEATURES		FB2001-01	FB2004-01
~	1.1	Manufacturer (abbreviation)		BEV	BEV
DISTINGUISHING MARK	1.2	Manufacturer's type designation		FB2001-01	FB2004-01
	1.3	Drive: electric (battery or mains), diesel, petrol, fuel gas		Battery	Battery
	1.4	Operator type: hand, pedestrian, standing, seated		Seated	Seated
	1.5	Rated capacity tow / load (1)	Q (t)	2 / 3 (1)	2/3(1)
ISTII	1.7	Rated drawbar pull (2)	F (N)	1200 (2)	1200 (2)
0	1.9	Wheelbase	y (mm)	1950	1950
	3.1	Tyres: P=Pneumatic		Р	Р
	3.2	Tyre size, front	ø x width (mm)	570 x 160	570 x 160
RES	3.3	Tyre size, rear	ø x width (mm)	570 x 160	570 x 160
/ TY	3.5	Wheels, number front / rear (x = driven wheels)		2 / 2X	2 / 2X
ELS	3.6	Tread, front	b 10 (mm)	990	990
WHEELS / TYRES	3.7	Tread, rear	b 11 (mm)	1013	1013
	3.9	Wheels braked service brake, number		4	4
	3.10	Wheels braked parking brake		2 x Rear	2 x Rear
	4.2.1	Overall height	h 1 (mm)	2209	2118
	4.7	Height of overhead cab	h 6 (mm)	-	1958
	4.8	Seat height relating to SIP / stand height	h 7 (mm)	950	950
	4.12	Coupling height	h 10 (mm)	399 / 473 / 547	399 / 473 / 547
	4.13	Loading height, unladen	h 11 (mm)	816	816
	4.16	Length of loading surface	l 3 (mm)	2250	2250
ONS	4.17	Overhang	l 5 (mm)	660	660
DIMENSIONS	4.18	Width of loading surface	b 9 (mm)	1250	1250
DIME	4.19	Overall length	l 1 (mm)	3725	3782
	4.21	Overall width	b 1 / b 2 (mm)	1170 / 1250	1250 / 1603
	4.32	Ground clearance, centre of wheelbase	m 2 (mm)	200	200
	4.34	Aisle width predetermined load dimensions	A st (mm)	7712	7818
	4.35	Turning radius	W a F (mm)	4244	4350
	4.35	Turning radius	W a R (mm)	3268	3268
	4.36	Internal turning radius	b 13 (mm)	2600	2600
DRIVE PERFORMANCE	5.1	Travel speed, laden / unladen	km/h	8 / 20	8 / 20
	5.1.1	Travel speed, laden / unladen, backwards	km/h	5	5
	5.5	Drawbar pull, laden / unladen	N	2400	2400
	5.6	Max drawbar pull, laden / unladen	N	6500	7134
	5.8	Max. gradeability, laden / unladen	%	5 / 25	5 / 15
	5.10	Service brake		Hydraulic	Hydraulic
	8.1	Type of drive unit		Solid axle with intergral A/C motor and differential	Solid axle with intergral A/C motor and differential
	8.10	Transfer of power		Electric	Electric
PA	8.11	Service brake		Hydraulic drums	Hydraulic drums
	8.12	Parking brake		Electric	Electric
MISC	10.7	Sound pressure level at the driver's seat	dB (A)	55.3	55.3

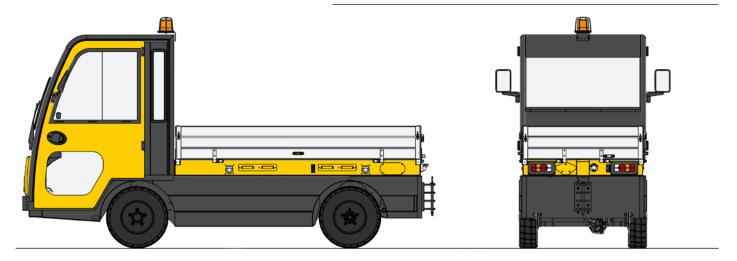
BATTERY SIZE & VEHICLE WEIGHTS			FB2001-01 UN-CABBED		FB2004-01 CABBED		
		Battery type		Lead	Gel MF	Lead	Gel MF
BATTERY	6.1	Drive motor S2 60 minute rating	(kW)	7.0	7.0	7.0	7.0
	6.4	Battery voltage	(V/Ah)	48 / 480	48 / 420	48 / 480	48 / 420
	6.5	Battery weight	(kg)	755	774	755	774
WEIGHTS	2.1.1	Service weight excluding battery	(kg)	1195	1195	1425	1425
	2.1.0	Service weight including battery	(kg)	1950	1969	2180	2199
	2.3	Axle loading, unladen front / rear	(kg)	778 / 1172	790 / 1179	1008 / 1172	1020 / 1179

BODY OPTIONS / DIMENSIONS

ALUMINIUM PICK-UP

- · Aluminium dropdown sides and rear tailgate
- · Resin coated anti-slip plywood deck
- · Four side flush lashing points fitted to body

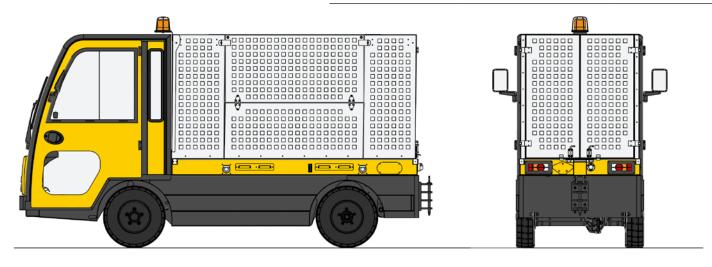
BODY CODE	-02	
BODY WEIGHT		70 kg
	Length (Internal)	2173 mm
DIMENSIONS	Width (Internal)	1036 mm
DIMENSIONS	Height	300 mm
	Platform Height	816 mm
	Un-cabbed	FB2001-02
MODEL CODE	Cab No Doors	FB2002-02
MODEL CODE	Cab PVC Doors	FB2003-02
	Cab Slam Doors	FB2004-02



CAGE BODY

- Steel 25mm mesh cage body
- Twin rear opening doors
- · Half drop down top section to both sides
- · Resin coated anti-slip plywood deck
- Four side flush lashing points fitted to body

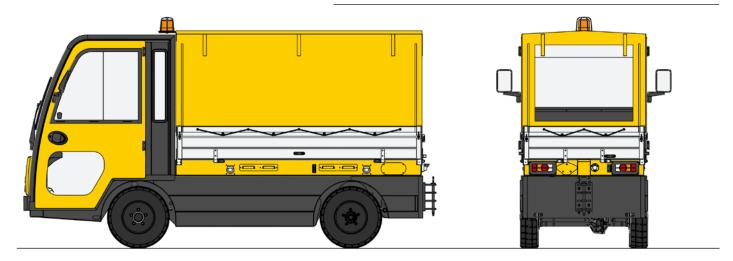
BODY CODE	-03	
BODY WEIGHT		130 kg
	Length (Internal)	2148 mm
DIMENCIONS	Width (Internal)	998 mm
DIMENSIONS	Height	1143 mm
	Platform Height	816 mm
	Un-cabbed	FB2001-03
MODEL CODE	Cab No Doors	FB2002-03
MODEL CODE	Cab PVC Doors	FB2003-03
	Cab Slam Doors	FB2004-03



ALUMINIUM PICK-UP PVC COVER

- PVC cover to all four sides, roll up sides and rear panel
- Clear sections to front and rear panels to allow through vision
- · Aluminium drop down sides and rear tailgate
- Resin coated anti-slip plywood deck
- Four side flush lashing points fitted to body

BODY CODE	-05	
BODY WEIGHT		110 kg
	Length (Internal)	2173 mm
DIMENCIONS	Width (Internal)	1036 mm
DIMENSIONS	Height	1180 mm
	Platform Height	816 mm
	Un-cabbed	FB2001-05
MODEL CODE	Cab No Doors	FB2002-05
MODEL CODE	Cab PVC Doors	FB2003-05
	Cab Slam Doors	FB2004-05




ALUMINIUM BOX VAN

- 2.77m³ box van
- Resin coated anti-slip plywood deck
- · Lockable shutter door
- Clear rear section to allow through vision
- Four side flush lashing points fitted to body

BODY CODE	-06	
BODY WEIGHT		150 kg
	Length (Internal)	2233 mm
DIMENSIONS	Width (Internal)	1088 mm
DIMENSIONS	Height	1142 mm
	Platform Height	816 mm
	Un-cabbed	FB2001-06
MODEL CODE	Cab No Doors	FB2002-06
MODEL CODE	Cab PVC Doors	FB2003-06
	Cab Slam Doors	FB2004-06





BRADSHAW ELECTRIC VEHICLES

New Lane

Stibbington

Peterborough

PE8 6LW

enquiries@bradshawev.com

www.bradshawEV.com

01780 782 621

All data and specifications are in accordance with information available at the time of publication and are subject to change without notice.

Some of the vehicles shown are may be fitted with optional equipment or accessories that are available at extra cost.

This brochure supersedes all previous publications. Issue: July 2020

